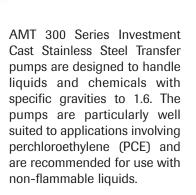
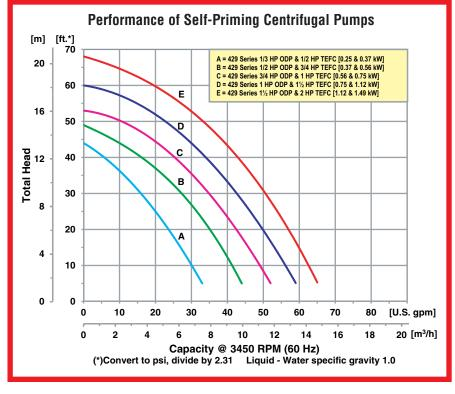
1" Self-Priming Stainless Steel Centrifugal Pumps

• 300 Series Investment Cast Stainless Steel Construction

- Viton[®] Mechanical Seal and O-Ring
- Handles Liquids and Chemicals with Specific Gravities up to 1.6
- 1" NPT Suction and Discharge Ports
- Maximum Temperature 200° F
- Maximum Flow 66 GPM
- Maximum Head 68 Ft.
- Self-priming to 6 Ft.
- Self-Cleaning, Semi-Open Impeller
- 1/3 to 2 HP Single or Three Phase Motors





400 Spring Street • Royersford, PA 19468 USA

Model 429A-98

www.amtpump.com • 888-amt-pump (268-7867)

A Gorman-Rupp Company

SPE-3

A Gorman-Rupp Company

1" Self-Priming Stainless Steel Centrifugal Pumps

Model	Curve	НР	РН	ENC	Voltage @ 60 Hz +	Full Load Amps	SUC*	DIS*	L**	W **	н	Ship Wt. (Lbs.)
4294-98	Α	1/3	1	ODP	115/230	8/4	4	4	14.8 [37.6]	6.8 [17.3]	8.8 [22.3]	34
429A-98	A	1/2	1	TEFC	115/230	9/5		I	15.3 [38.8]	8.8 [22.3]	8.8 [22.3]	41
4295-98		1/2	1	ODP	115/230	10/5			15.0 [38.1]	6.8 [17.3]	8.8 [22.3]	38
429B-98	В	3/4	1	TEFC	115/230	9/5	1	1	15.8 [40.1]	8.8 [22.3]	8.8 [22.3]	43
429K-98		3/4	3	TEFC	230/460	3/2			15.3 [38.8]	8.8 [22.3]	8.8 [22.3]	40
4296-98		3/4	1	ODP	115/230	13/7			15.6 [39.6]	6.8 [17.3]	8.8 [22.3]	39
429C-98	С	1	1	TEFC	115/230	12/6	1	1	16.0 [40.6]	8.8 [22.3]	8.8 [22.3]	46
429L-98		1	3	TEFC	230/460	4/2			14.6 [37.1]	8.8 [22.3]	8.8 [22.3]	43
4297-98		1	1	ODP	115/230	17/9			15.8 [40.1]	6.8 [17.3]	8.8 [22.3]	42
429D-98	D	1½	1	TEFC	115/230	18/9	1	1	16.5 [41.9]	8.8 [22.3]	8.8 [22.3]	54
429M-98		1½	3	TEFC	230/460	5/3			16.3 [41.4]	8.8 [22.3]	8.8 [22.3]	51
4298-98		1½	1	ODP	115/230	22/11			16.3 [41.4]	6.8 [17.3]	8.8 [22.3]	45
429E-98	E	2	1	TEFC	115/230	22/11	1	1	17.3 [43.9]	8.8 [22.3]	8.8 [22.3]	65
429N-98		2	3	TEFC	230/460	6/3			16.8 [42.7]	8.8 [22.3]	8.8 [22.3]	62

Pump Dimensional & Specification Data

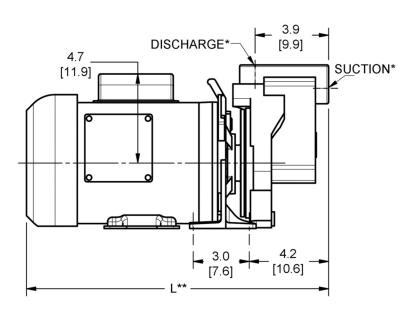
(*) Standard NPT (Female) pipe thread.

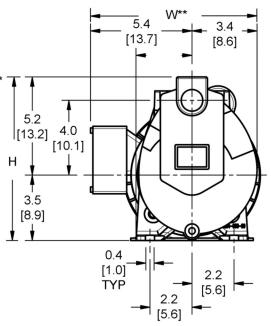
(**) This dimension may vary due to motor manufacturer's specifications.

(+) 3-Phase models can also operate on 50 Hz (This will change full load amps and service factor, RPM and priming capabilities).

NOTE: Dimensions are in inches (centimeters) and have a tolerance of $\pm 1/4$ ".

NOTE: Electric supply for ALL motors must be within ±10% of nameplate voltage rating (e.g. 230V ±10%= 207 to 253).





Standard Features

Many Models

- 300 Series Investment Cast Stainless Steel Construction
- Viton® Mechanical Seal and O-ring
- 1" NPT Suction and Discharge Ports
- ODP or TEFC Single and Three Phase Motors



· QSP - Quick Ship Pump for

Maximum Working Pressure 75 PSI

· Self-cleaning, Semi-open Impeller

Maximum Temperature 200° F

Hazardous Duty/Xplosion Proof motors available from stock ranging from 1 to 10 HP; CALL FOR QUOTATION & LEAD TIME!



400 Spring Street • Royersford, PA 19468 USA www.amtpump.com • 888-amt-pump (268-7867)



The Gorman-Rupp Company reserves the right to discontinue any model or change specifications at any time without incurring any obligation. ©2012 American Machine and Tool Company. All rights reserved.

SPE-4